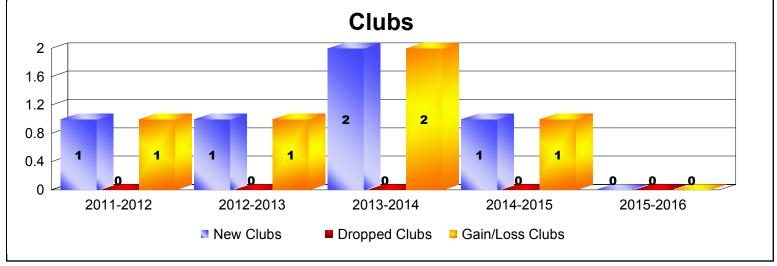
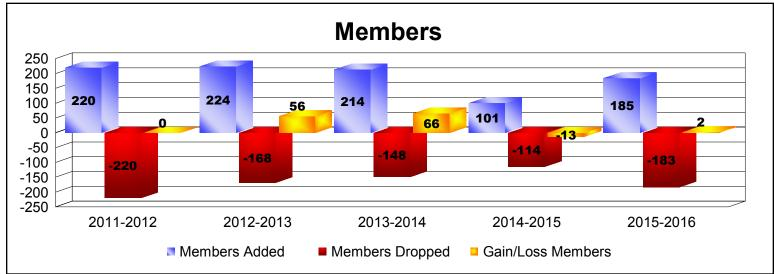
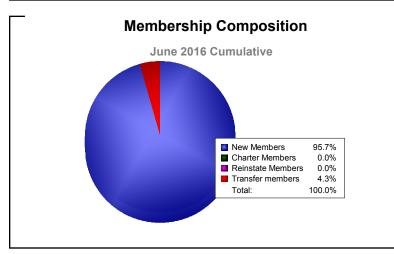
District 114 W

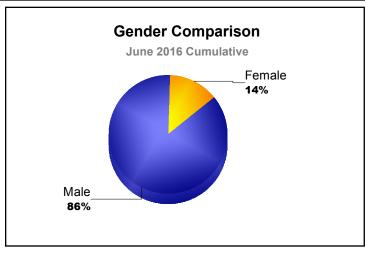
As of June 2016 Cumulative

Year	New Clubs	Dropped Clubs	Gain/ Loss Clubs	New Members	Charter Members	Reinstate Members	Transfer Members	Total Member Added	Total Members Dropped	Gain/ Loss Members
2011-2012	1	0	1	189	26	1	4	220	-220	0
2012-2013	1	0	1	130	37	44	13	224	-168	56
2013-2014	2	0	2	155	50	4	5	214	-148	66
2014-2015	1	0	1	75	21	2	3	101	-114	-13
2015-2016	0	0	0	177	0	0	8	185	-183	2
Average	1	0	1	145	27	10	7	189	-167	22









MBR0065 Page 1 of 1 9/15/2016 10:42:51AM